

#### **Caribbean Water and Wastewater Association**

# **EXECUTIVE REPORT**

#### **OCTOBER 2012 - SEPTEMBER 2013**

# **MEET THE CWWA EXECUTIVE**

## **EXECUTIVES**

President Past President 2012 Conference Chair Vice President Vice President Secretary Treasurer Public Relations Officer

**Executive Assistant** 

L. O'Reilly Lewis Wayne O. Williams Cyprian Gibson Alphonsus Daniel Jason Johnson Shamika Cudjoe Carol Doyle Stella M. Saunders

**STAFF** Marian Stephens Barbados Trinidad Bahamas Grenada Miami Trinidad Trinidad US Virgin Islands

Trinidad

### MEETINGS

### **EXECUTIVE COUNCIL MEETINGS**

October 2012 - September 2013


- Held 10 monthly meetings via conference call.
- Met twice in person in Trinidad.
- Held Strategic Planning Workshop on August 23-24, 2013 with Executive Council and selected National Sector members.

#### CWWA Website

- Improved postings of sector information (jobs vacancies, project opportunities, sector news).
- Integrated Conference website with CWWA's website. <u>www.cwwa.net</u>.
- Website Visits:
  - October 2011-September 2012: 12,420
  - October 2012 September 2013: 10,255

#### Production of CWWA Magazine

- This year, for the first time, the Association has designed the cover of the conference magazine in-house.
- The layout of the magazine. has been prepared in-house since 2009.





**World Water Day** was held on 22 March 2013.

- It was commemorated in conjunction with World Forestry Day and Meteorological Day in Trinidad.
  - The Secretariat participated in the workshop in Trinidad.

The President released a statement supporting this year's theme, International Year of Water Cooperation, which focused on the importance of freshwater resources and its sustainable management.

#### E-newsletter

 The Association continues to issue the electronic or E-newsletters,titled "CWWA INFOstructure".

#### CWWA's Facebook Page

 The Association continues to update their Facebook Page to incorporate social media for ease of communications and transmittal of information.
 "LIKE" us on Facebook to keep connected!





#### Sector News

- Circulated via blast email weekly to the membership
- Linked to the CWWA website.
- Members can use Sector News and the website to advertise job vacancies, Request For Proposals and information about their sector.

#### CWWA Membership Cards

- Cards were generated and were distributed to all financial members at the 2012 Conference in Bahamas.
- Visit our Booth in the Exhibit Hall to become current or to obtain your membership card.

#### **MEMBERSHIP**

#### **New Members**

July 1, 2012- June 30, 2013 23 Individual 15 Corporate

#### **Total Membership**

Members Category	<b>Total</b>	<b>Financial Status</b>
Member:	172	47
Corporate:	67	23
<b>Corporate Utility</b>	14	3
TOTAL	253	73

### **WORKSHOPS AND TRAINING**







#### **Training and Certification**

- Conducted 3 wastewater operations training courses through Mr. Irwin Gill and CAWASA during October–December 2012.
- Obtained a financial revenue of 10% of the income from these training courses.

### **WORKSHOPS AND TRAINING**





#### Strategic Plan 2010-2015 Workshop

CReW funding of the development of the CWWA Strategic Plan. The initial workshop was conducted on 23<sup>rd</sup> – 24<sup>th</sup> August 2013 in Trinidad.

### **COLLABORATIONS**



**PAHO** – At the 20<sup>th</sup> AGM in the Bahamas, PAHO proposed two Resolutions entitled,

- "Resolution for Joining the Coalition for the Elimination of Cholera in Hispaniola" and
- "Post Millennium Development Goal (MDGs)7c Access to Water and Sanitation."
- Past President Cyprian Gibson represented the CWWA at the Coalition meeting in Washington, D.C.

### **COLLABORATIONS**



**CAWASA** – President O'Reilly attended CAWASA's stakeholders meeting in St. Lucia.

- The President gave a presentation on CWWA's collaboration with CAWASA and proposed a Water Utility Forum at the 2013 CWWA Conference.
- In attendance were representatives from OECS, CDB, and the private sector.



# **COLLABORATIONS**

American Water Works Association (AWWA) Jason Johnson has been working with Ms. Susan Franceschi (AWWA Chief Membership Officer) to have the Association in collaboration with CAWASA form a partnership with AWWA. Negotiations are continuing.



#### **United Nations Environmental Programme**

The President attended a **UNEP** sponsored meeting in Nairobi on setting wastewater targets in for the Sustainable Development Goals (SDG).

### NATIONAL SECTION ANNUAL REPORTS National Sections Activities

#### > Grenada

World Water Week, Tree planting for schools

Barbados

World Water Day Exhibition, 23 new members, planned 2013 conference

➤Trinidad

Lecture series

St. Lucia

World Water Week activities

≻Bahamas

Conference Closure and reactivation of Local Section, World Tourism Day

#### **TREASURER'S REPORT**

# FINANCIAL PERFORMANCE JULY 2013 – JUNE 2013

#### Statement of Financial Position (US\$) - As at June,2013

#### Please Note foreign rate used \$6.424 TT:US

	-	2013	2012		
ASSETS					
Non-current asset	2.3	758	935		
Current assets					
Cash and Cash equivalent		14,770	18,654		
Other Cash			-		
Equity Investments at fair value	2.2	87,252	75,715		
Trade Receivables		25,199	23,312		
		127,221	117,681		
Total Assets		127,979	118,616		
Liabilities and Equity:					
General Fund		125,204	116,352		
Total Equity		125,204	116,352		
Current Liabilities					
Trade Payables		2,775	2,265		
Overdraft		-			
Total Equity and Liabilities		\$127,979USD	\$118,616USD		

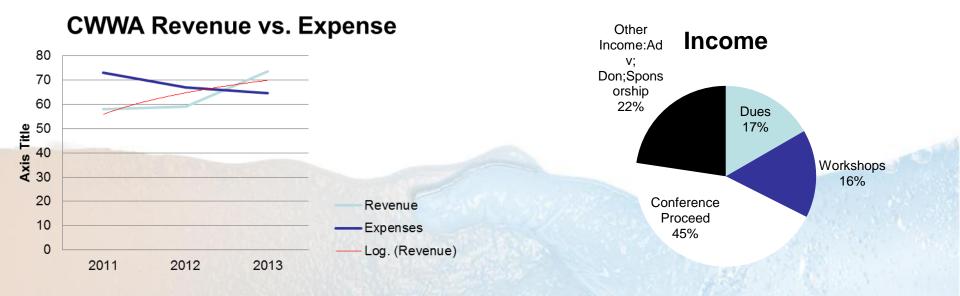
	Income: July 2012 to June 2013					
	INCOME		Quant	Unit Rate US\$	Budgeted US\$ 2012-13	Actual US\$ 2012-13
	Application Fees			(1)	1,975	
	Annual Membership Dues					
				(2)	14105	
1	Total Dues			(1 + 2)	16,080	12,261
2	Workshops		3	1,000	3,000	11,589
3	Conference Proceeds	12,116	1	25,000	37,116	33,069
4	Sponsorship Advertisement	738	3	1,000	3,738	-
5	Donation & Sponsorship		1	5,000	5,000	16,644
	INCOME				\$64,934USD	\$73,563USD

Expenses: July 2012 to June 2013					
	Budgeted US\$ 2012-13	Actual US\$ 2102-13			
Selling, General & Admin	53,392	45,336			
Conference Administrative Expenses	5,340				
Salaries	22,513	-			
Secretariat Administrative Expenses	9,476				
Office Expenses	1,562	23,901			
Executive Meetings	14,501	21,435			
Depreciation & Interest		730			
Other Expenses	11,358	18,647			
Fees and Subscriptions	6,359	3,252			
Audit Fee					
AIDIS Fees					
Consultancy Fees					
Meeting:Strategic Plan Initiative	5,000	10,822			
Communication Services		1,693			
Membership Services		2,880			
TOTAL EXPENSES	\$64,711USD	\$64,713USD			

# Cash Flow

Caribbean Water and W	astewater Association				
Statement of Financial Position					
As at June,2013					
Please Note foreign rate used \$6.424 TT:US					
	2013	2012			
	<u>US\$</u>	US\$			
Cash flow From Operation					
Surplus for the year	8,852	(2,994)			
Depreciation	178	38			
(Gain) / Loss on equity investments	(276)	(570)			
Trade Receivables	(1,887)	(23,312)			
Trade Payables	510	(370)			
Net Cash generated by operating activities	7,377 -	(27,208)			
Cash Flows from Investing Activities					
Purchase of Assets		(358)			
Other Cash used in investing activites	(11,260)	(3,143)			
Net Cash Used in investing activities	(11,260)	(3,501)			
Net Increase/(Decrease) in Cash & Cash Equivalents	(3,884)	(30,708)			
Cash and Cash equivalents beginning of year	18,654	49,362			
Cash and Cash equivalents end of year	14,770	18,654			

# Analysis



#### Liquidity ratios

Availability of cash to pay debt: Current Ratio

#### Debt ratios

Ability to repay long-term debt: Asset Ratio

#### Activity ratios

Effectiveness of the firms use of resources: Asset Turnover ratio

	Current Ratio	Debt Ratio	Asset turnover Ratio
2011	26	0.016	1.30
2012	53	0.019	0.40
2013	46	0.022	0.57

Projected Income July 2013 to June 2014				
INCOME	Quantity	Unit Rate US\$	Budgeted US\$	
NEW MEMBERS	-			
Members:- Individual members	25	60	1,500	
Corporate Members:- Manufacturers &				
Suppliers	10	200	2,000	
ΤΟΤΑ	L	(1)	\$3,500	
ANNUAL MEMBERSHIP DUES				
Individual members -172	100	40	4,000	
Corporate Members				
(a) Suppliers of equipment & services -67	55	175	9,625	
(b) Water Utility Companies				
- Group A: (3)	3	1,750	5,250	
- Group B:(7)	5	875	4,375	
- Group C: (4)	4	435	1,740	
ТОТА	L	(2)	\$24,990	
TOTAL DUES		(1 + 2)	28,490	
CONFERENCE PROCEEDS	1	35,000	35,000	
WORKSHOPS	3	6,000	18,000	
OTHER INCOME: ADVERTISEMENT & SPONSORSHIP	1	36,000	36,000	
INCOME			\$117,490USD	

	PROJECTED EXPENDITURE JULY 1ST 2013 - JUNE 30TH 2014				
		Budgeted US\$	TOTAL		
1	Selling, General & Admin				
	Secretariat Administrative Expenses		72,000		
	Salaries	60,000			
	Office Expenses	12,000			
	Executive Meetings	10,000	10,000		
2	Other Expenses		5,000		
	Fees and Subscriptions				
	Audit Fee	2,200			
	AIDIS Fees	625			
	AWWA	975			
	Consultancy Fees	1,200			
3	Work Program		25,000		
	Training and Workshop	10,000			
	Revision of Constitution and Regulations	10,000			
	National Section Support	5,000			
	Contingency		5,000		
	TOTAL EXPENSES		\$117,000USD		

# **2013 – 2014 OBJECTIVES**

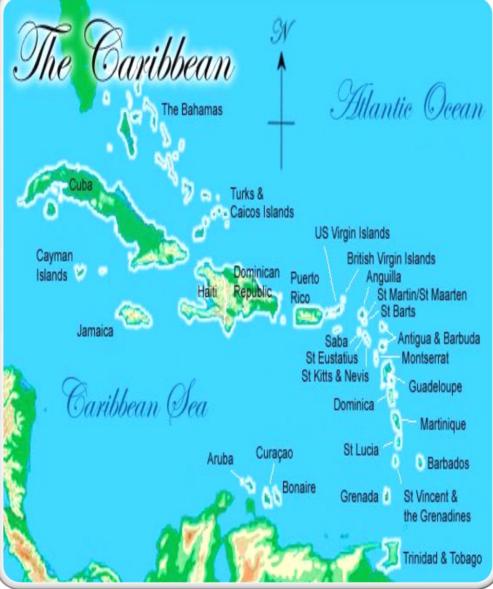
- 1. Recruit an Executive Director
- 2. Revise Constitution and Regulation (Seek external project financing)
- 3. Increase membership through improved engagement with National Sections
- 4. Schedule three (3) Training Sessions
- 5. Produce four (4) Electronic newsletters
- 6. Increase membership advertising opportunities
- 7. Upgrade Website

### **FUTURE CONFERENCES**



# 2014: St. Lucia

#### FUTURF CONFERENCES



Proposed Future Host Countries:

Trinidad
Miami
US Virgin Islands

### **THANK YOU**

The Executive of the CWWA would like to thank the membership for its cooperation and contributions in the last year and allowing us the opportunity to serve.

> Eng. Lennox O'Reilly Lewis President